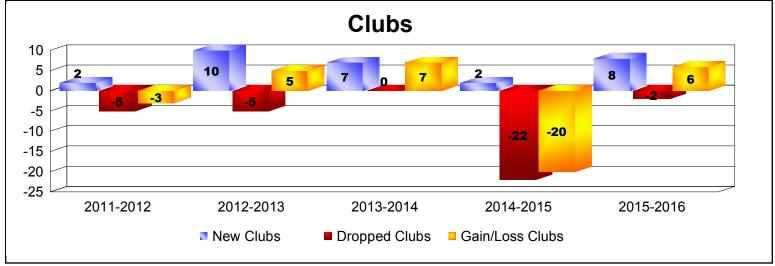
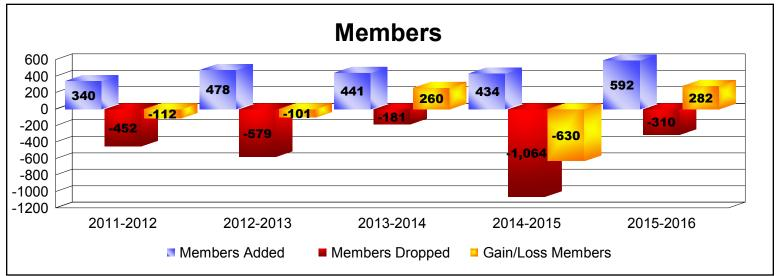
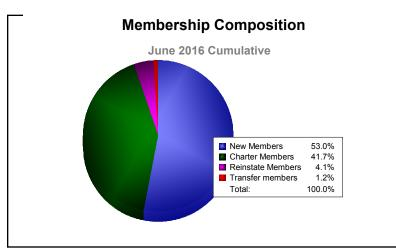
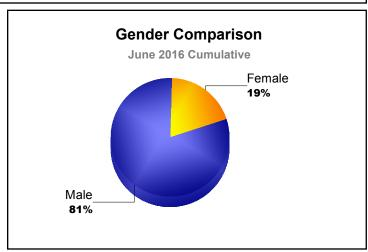
District 323 J As of June 2016 Cumulative

Year	New Clubs	Dropped Clubs	Gain/ Loss Clubs	New Members	Charter Members	Reinstate Members	Transfer Members	Total Member Added	Total Members Dropped	Gain/ Loss Members
2011-2012	2	-5	-3	282	49	8	1	340	-452	-112
2012-2013	10	-5	5	190	204	79	5	478	-579	-101
2013-2014	7	0	7	191	242	4	4	441	-181	260
2014-2015	2	-22	-20	262	70	22	80	434	-1064	-630
2015-2016	8	-2	6	314	247	24	7	592	-310	282
Average	6	-7	-1	248	162	27	19	457	-517	-60









MBR0065 Page 1 of 1 9/15/2016 10:43:35AM